

# Cleanic®

### The one step prophy paste



#### **ALL IN ONE**

Universal prophy paste Guarantees outstanding Results



## PATENTED PERLITE TECHNOLOGY

Featuring integrated Abrasion variability



## SCIENTIFICALLY PROVEN

Effective cleaning & polishing with Low abrasion of Enamel and dentine



#### TIME SAVING

From cleaning to polishing in one step



**Cleanic** is the one step prophy paste that guarantees your patient outstanding cleaning & polishing results with low abrasion of enamel and dentine in a one-step procedure.

That's because of the clinically proven integrated abrasion variability of natural perlite particles



## Cleanic®

# WHERE TRADITIONAL PROPHY PASTES FALL SHORT...

Traditional pastes, usually based on pumice, are aggressive towards enamel, dentine and fillings, causing:



They also require twice the work, needing at least two different grit pastes to be effective. This often results in polishing being omitted from the procedure in an effort to save time, with the remaining unpolished surface becoming discoloured over time and accumulating new plaque.

### WHAT'S DIFFERENT WITH CLEANIC?

Cleanic is a one-step cleaning and polishing prophy paste based on perlite technology.

This means gentle but efficient cleaning and polishing, all done in one session, with one paste.





# INTEGRATED ABRASION VARIABILITY

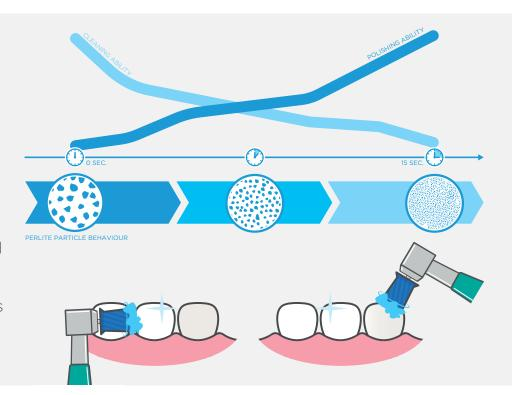
The vulcanic Perlite (natural silica) particles adapt their abrasiveness throughout your procedure.

#### **CLEANING**

When Cleanic is first applied to the tooth surface, it behaves like a coarse paste. This is when Cleanic's cleaning ability is in full force.

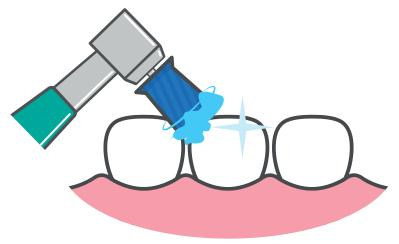
#### **POLISHING**

Under load and within seconds, the abrasive particles are fractionated and their cutting edges become rounded and less blunt. At this point, the paste becomes effective for a high gloss polishing.



### HOW TO USE CLEANIC

Apply the Cleanic paste to a limited group of teeth at a time (about 3 teeth) using a rubber cup (i.e. Pro-Cups) to work it from cleaning to polishing, all in one step. Once done, apply a fresh portion of Cleanic paste to treat the next group of teeth.



#### FOR NORMAL DENTITION:

Work from the incisal/occlusal surface of each tooth, moving towards the gingival area; this will minimise abrasion on the tooth.

## FOR EXPOSED DENTINE OR ROOT SURFACES:

Start by applying a fresh portion of paste to the enamel surface. Move towards the exposed root surfaces or dentine with the used paste (so it is less aggressive).

# Cleanic®

## ORDER YOUR **CLEANIC** NOW!

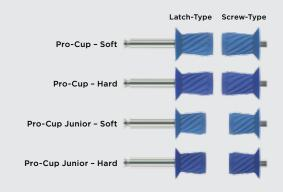
Part No.	Description	Content	Fluoride	RDA	REA	Taste	Menthol	Paste Colour
3110	Cleanic Cartridge Refill Packs	200g	0.15% CaF	27	3.4	Mint	Υ	Light blue
3130	Cleanic Cartridge Refill Packs	100g	0.15% CaF	27	3.4	Mint	Υ	Light blue
3210	Cleanic Cartridge Refill Packs - Fluoride free	200g	-	27	3.4	Mint	Υ	Light blue
3230	Cleanic Cartridge Refill Packs - Fluoride free	100g	-	27	3.4	Mint	Υ	Light blue
3140	Cleanic Single Dose	200x 2g	0.10% NaF	27	3.4	Mint	Υ	Dark blue
3180	Cleanic in Tube Mint	100g	0.10% NaF	27	3.4	Mint	Υ	Blue
3182	Cleanic in Tube Green Apple	100g	0.10% NaF	27	3.4	Green Apple	N	Green
3183	Cleanic in Tube Mint Fluoride Free	100g	-	27	3.4	Mint	Y	Light blue
3184	Cleanic in Tube Light	100g	0.10% NaF	27	3.4		N	Light grey
3186	Cleanic in Tube Berry Burst	100g	0.10% NaF	27	3.4	Red fruits	N	Pink
3190	Cleanic Collection Kit	3x 100g Tu	ube Cleanic Proph	ny Paste (Mi	nt with Fluor	ide, Green Apple,	Light), Tube Sq	ueezer, Reusable Bag.

## TRY CLEANIC WITH ITS IDEAL PARTNERS!

#### Pro-Cup and Pro-Cup Junior

The laminated profile of these single-use cups helps avoid the formation of splash balls while applying the prophy paste. The same profile also helps mitigate overheating. Pro-Cup and Pro-Cup Junior are not made of natural latex.

	CODES & QUANTITIES			۳ ۳	DESCRIPTION	TYPE		SINGLE USE	
	CODE	QTY	CODE	QTY	COLOUR		LATCH	SCREW	2
Pro-Cup	990/30	30	990/120	120	•	Pro-Cup - Soft	<b>Ø</b>		0
	991/30	30	991/120	120	•	Pro-Cup - Hard	Ø		0
	1810/30	30	1810/120	120	•	Pro-Cup - Soft		Ø	0
	1811/30	30	1811/120	120	•	Pro-Cup - Hard		Ø	0
Pro-Cup Junior	992/30	30	992/120	120	•	Pro-Cup Junior - Soft	0		0
	993/30	30	993/120	120	•	Pro-Cup Junior - Hard	Ø		0
	1812/30	30	1812/120	120	•	Pro-Cup Junior - Soft		Ø	0
	1813/30	30			•	Pro-Cup Junior - Hard		0	•



#### Kerr's paste carriers

Available as single use or multiple use, these ergonomic prophy paste carriers are easy to fit to your finger, and have enough space/volume even for bigger amounts of paste (when/if needed).

Ring Pots - Not	autoclavable	Prophy Clips - Autoclavable			
Part No.	Description	Part No.	Description		
985	Ring Pots – Blue – Pack of 100	3151	Prophy Clips – Pack of 6		
986	Ring Pots – Assorted Colours – Pack of 100				



www.KerrDental.com